
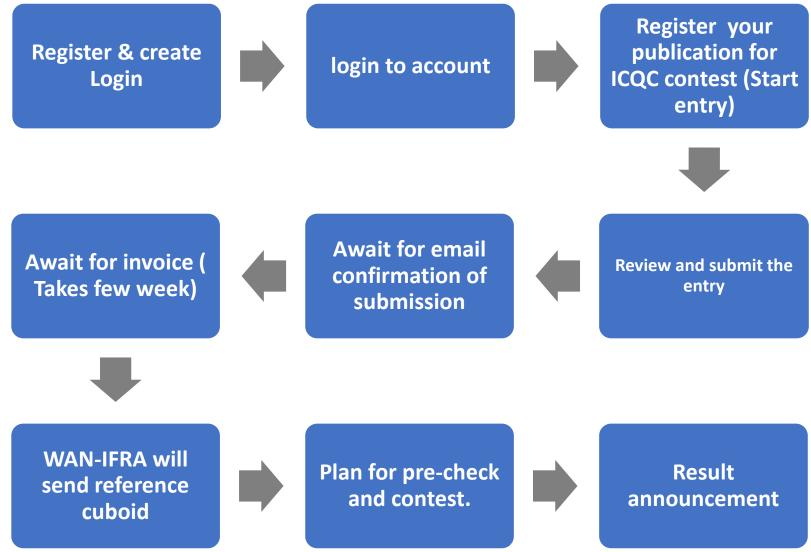


International Color Quality Club 2020-2022

Online Registration Guide

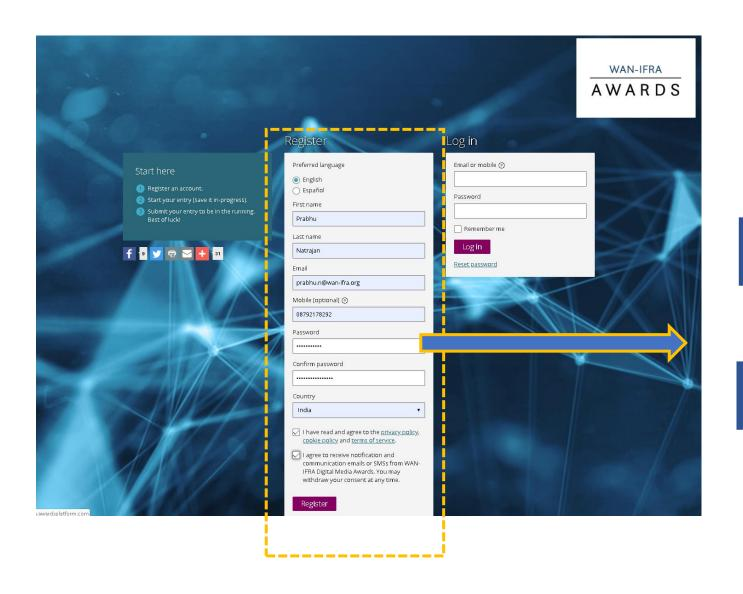


OVERALL CONTEST FLOW



- Under one login account can register many publication titles for different locations.

1. To create your login ID, Visit https://wan-ifra.awardsplatform.com/

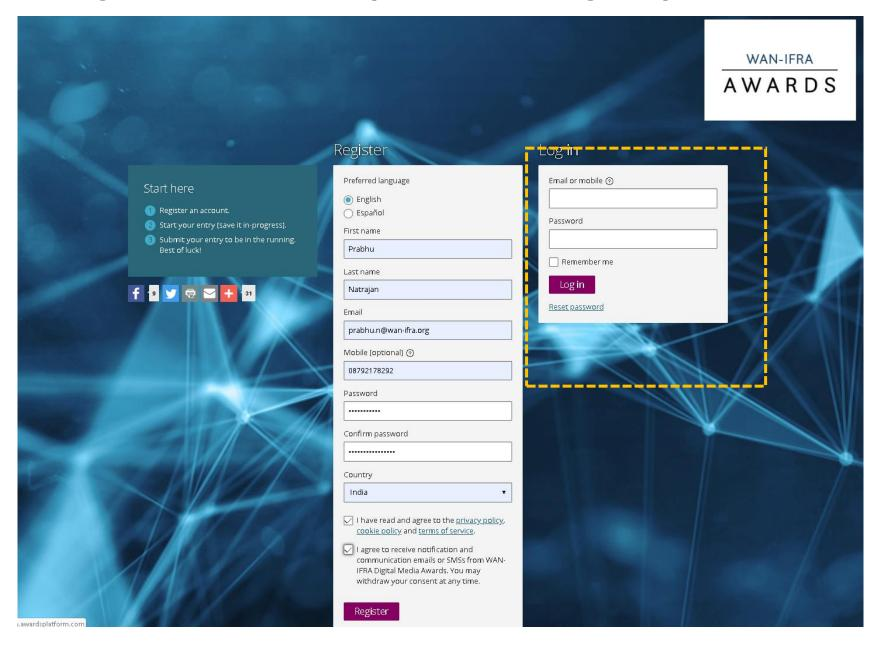


Fill up the form Fill up the form with your official email id and register

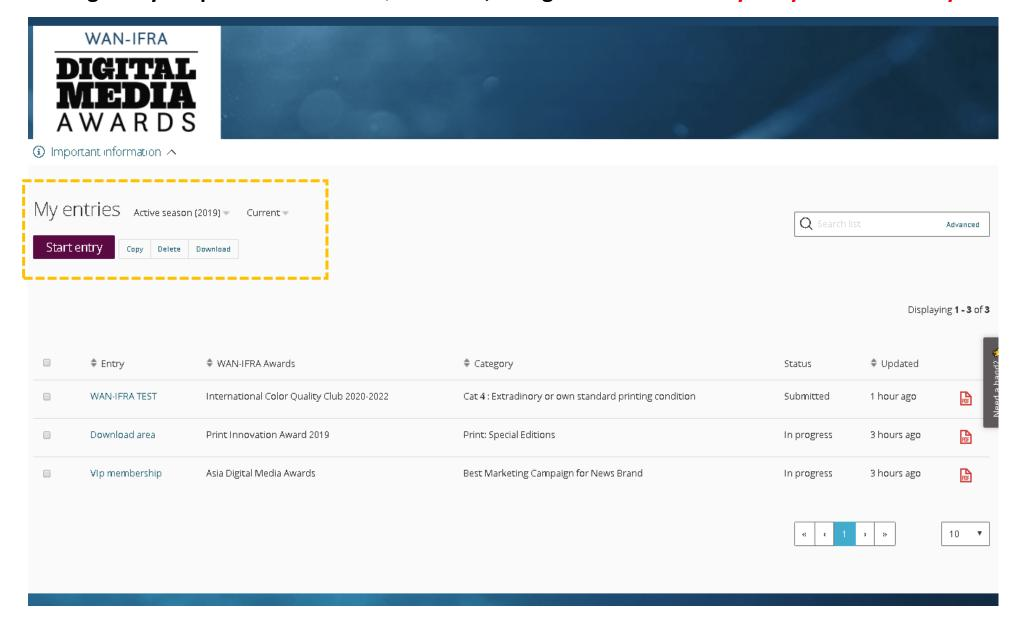


Wait for some time and check

2.Use the login details received to your email and Login to your user account

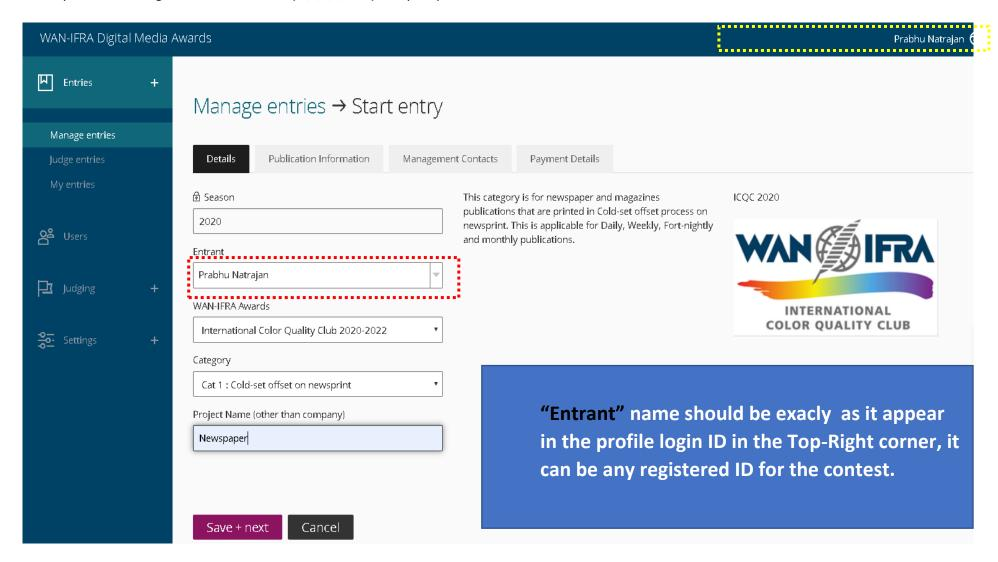


3. To register your publication for ICQC contest , Navigate to => Myentry > Start Entry

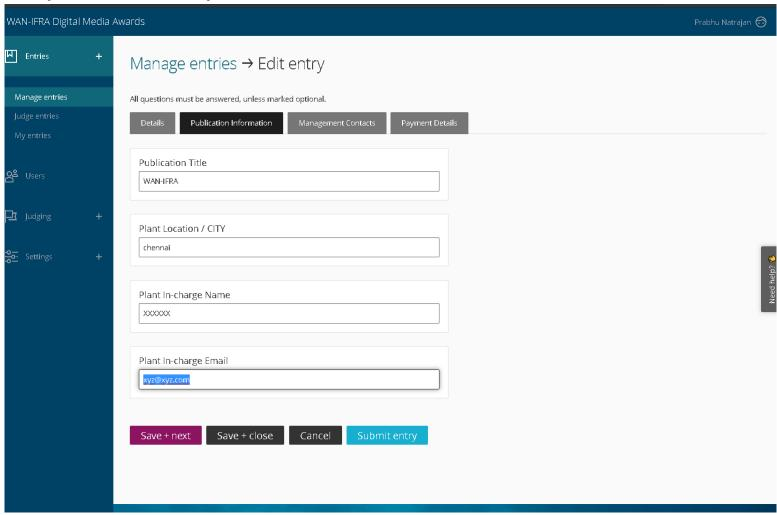


4. Details:

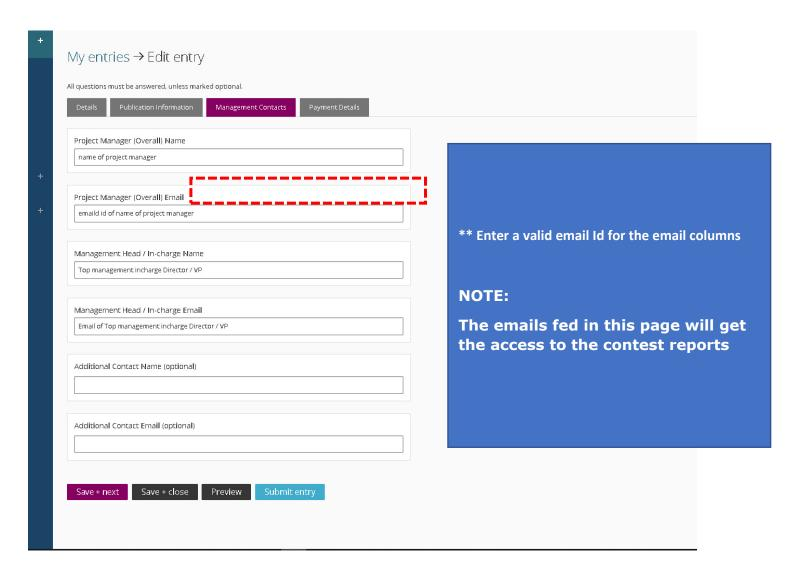
- a. Choose season as 2020
- b. **Entrant** (detail of person enter the details) sould be entered as registered during account creation. **Entrant should be exactly as it appear** in the profile name after login to your regsitered ID (Up -Right corner), otherwise it will not complete to move to next step. Type four letter and it will pop up the ID to select.
- c. Choose WAN-IFRA AWARDS AS "INTERNATIONAL COLOR QUALITY CLUB 2020-2022"
- d. Select your suitable registration "CATEGORY (1,2,3,4, or 5)" for your publication title. Then click "SAVE+NEXT"



5. Fill up Publication and print site detials



6. Fill Management contact details



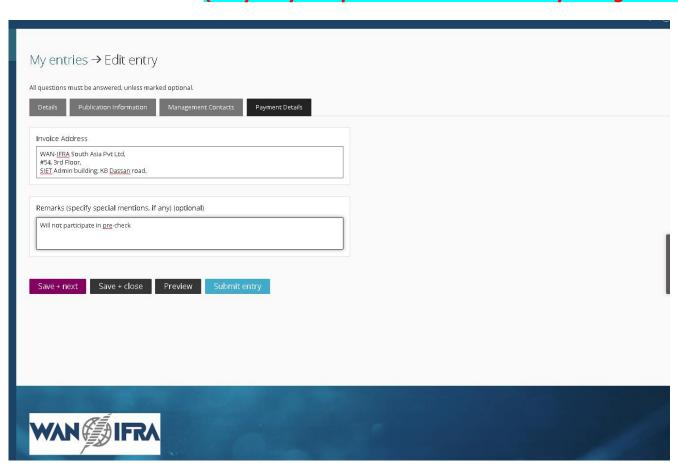
7. Fill address for communication and remarks (if any), then submit the registration

SAVE + CLOSE => To review the entry and submit the later,

This Will not confirm your entry for the contest, it only saves your progression

SUBMIT => To submit the entry immediately.

(Only fully completed & submitted entry is eligible for participation in the contest)



WHAT NEXT? (after online registration)

- Registration confirmation email will be sent to your email after submission. Only for completed and submitted registrations
- **Wait for invoice** to initiate the payment, it may take two to four weeks.
- We will send you **pre-measured reference cuboid** (with measured values) for tuning your measuring devices. I.e setting up inter instrument agreement internally.
- **Plan your pre-check dates** and schedule (if you planned to participate in pre-check). Pre-check is only an optional test run before the actual contest.
- **Send us the pre-check copies** as mentioned in Instruction definition.
- Wait for **pre-check report** from WAN-IFRA.
- **Correct and fine tune** the process parameter to reduce the deviations from pre-check report.
- Plan your print schedule dates for the actual contest. I.e. 5 consecutive days from Monday to Friday in Mar 2020. Plan (CAT 1) in Mar 2020 (any 1 week out of 4). For other CAT 2,3,4,5 look the dates in the instruction file.
- **Ship the copies** to WAN-IFRA as per the deadline.
- Wait for the final membership result, result will be announced 31st July 2020.

IMPORTANT LINKS Documents needed after registration

ICQC Home Page (All the details) **COLOR QUALITY CLUB**

What are the contest definitions? **KNOW HERE**